



IN Description Des





INVESTOR PRESENTATION OPUS GLOBAL Plc.

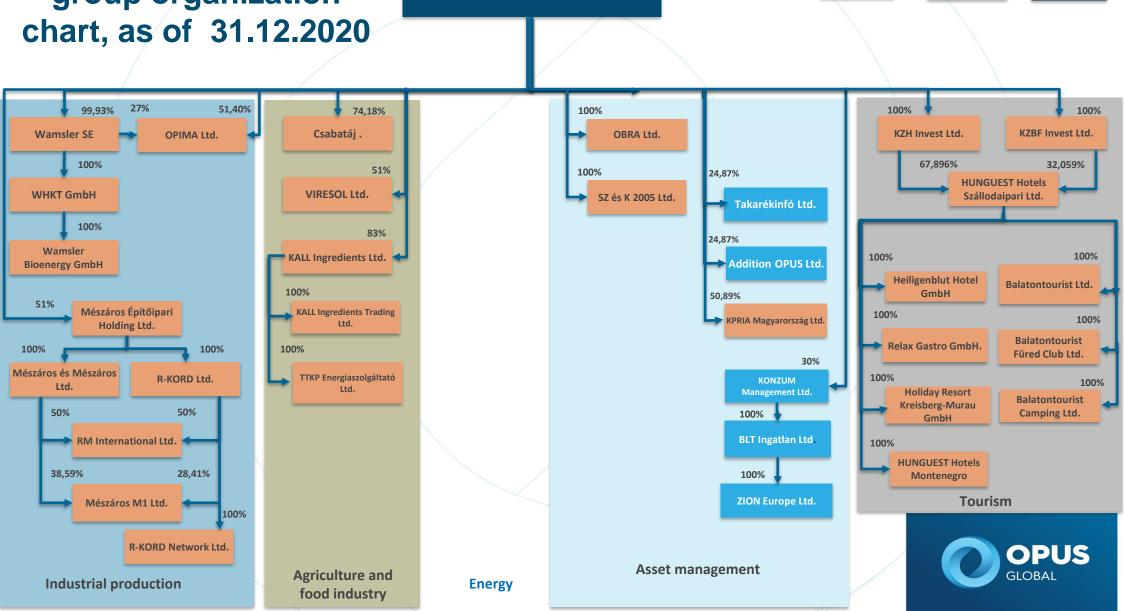
21 April 2021

PORTFOLIO 31.12.2020





OPUS GLOBAL Plc. group organization chart, as of 31.12.2020



OPUS GLOBAL Plc.

Affiliated

company

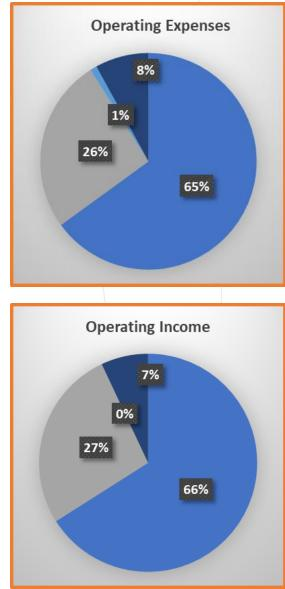
Subsidiary

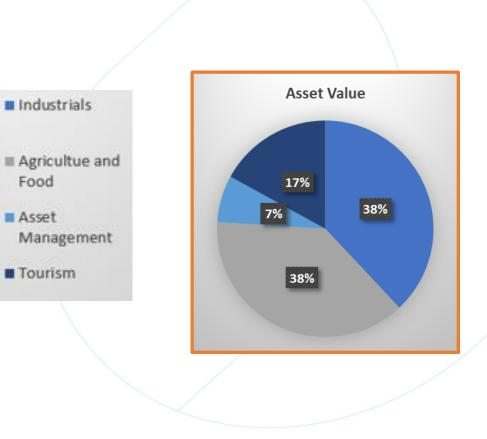
Financial

Instrument

Diversified Strategic Segments

Asset value, Operating expenses and Net income of segments







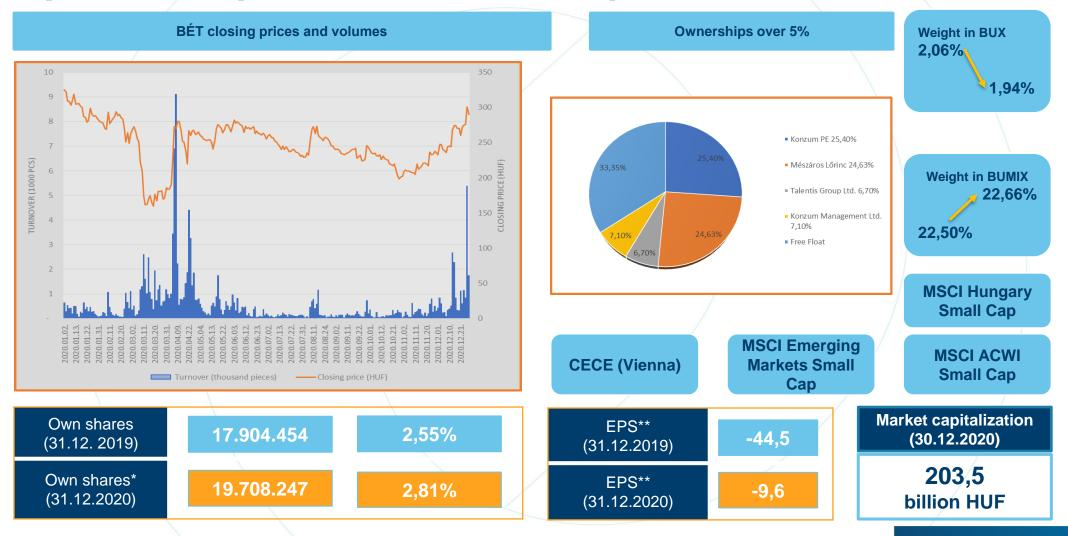








Opus share prices and ownership



* The repurchase was done by MKB Bank, with deadline until end of June 2020, daily amount no more than 10% of daily market volume, total volume no more than 3.000.000 shares. Market order, execution depends on the decisions of the agent.

** EPS – earning per share (HUF/share) – without own share, consolidated





Standard annual review and due to the Bond II issue review

affirms BB/Stable issuer rating and bond issued continues to be rated at BBB-

- Strong growth of the newly merged OPUS
- Positive operating potential of the industrial and food processing segments
- OPUS' total cost coverage also meets the requirements for rating in the case of the next HUF 39 bn Bond II issue
- OPUS' conservative and long-term 'buy-and-build' investment approach, focused on creating growth and value (present M&A transactions are a departure from its investment philosophy)
- The Holding company continues to be relatively resilient to macroeconomic downturns, such as the present crisis triggered by COVID-19
- With the exception of Tourism, the effects on the holding company appear limited, as the other three core areas are non-cyclical and governed by longterm trends
- Portfolio diversification has improved, Titász-Tigáz transactions have significant potential

III EQUILOR 30 YEARS EXPERIENCE

OPUS INITIATION REPORT

Company Data	
Recommendation:	BUY
Target Price:	354 Ft
Price: (2020.12.30.)	HUF 290
52 week range:	HUF 129-340
Market Cap (HUF million):	203,5
Average daily turnover (number of shares)	548 000
Code:	OPUS HB

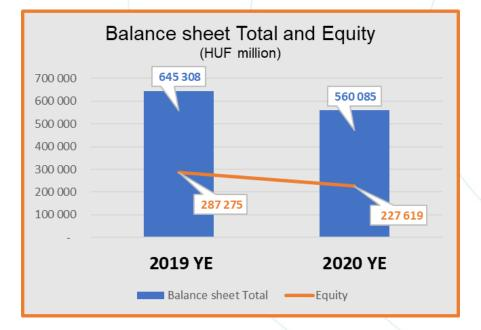


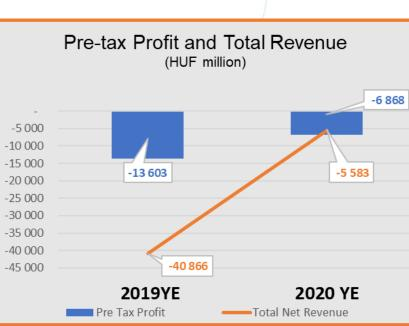
rationale rating I Ratings Scope



Key Figures in 2020YE and 2019YE

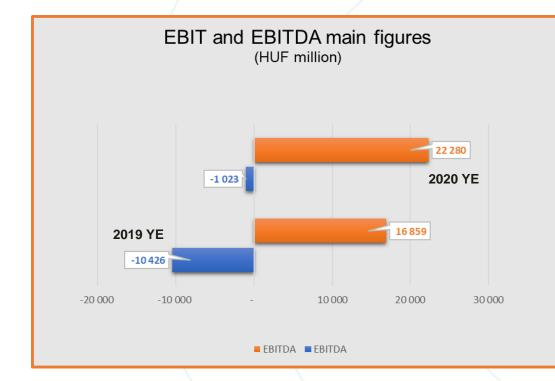




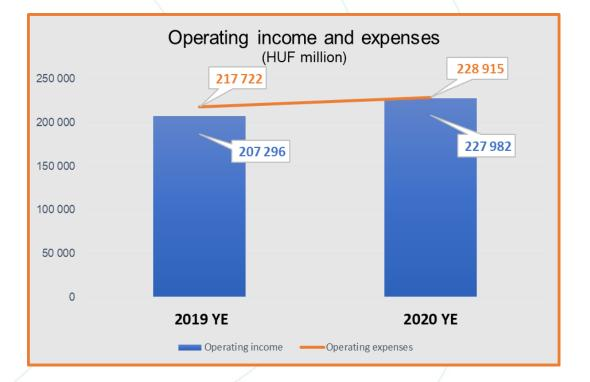




2020YE and 2019YE performance



00





Disclaimer

This presentation was made by OPUS Global Plc. (Headquarters: 1062 Budapest, Andrássy Str. 59). The presentation shall contain only factual information and reasonably drawn conclusions via reasonable calculations, formally published by those who are entitled for this, in accordance with the relevant legal obligations. This presentation is not an investment offer as per CML (Capital Market Law) 5. § Par. (1) Section 9., or does not contain any analysis, suggestion or other/information about investment analysis, financial assets, stock exchange products or its issuer(s), which disclosure may in itself or in any other way influence the investor to make its own or others' money, or other assets partly or fully dependent on the effects of the capital market, in accordance with BSzT (Act on Investment) Companies and Commodity Exchange Providers) 4. § Par. (2) Section 8. OPUS Global Plc. and its representatives explicitly exclude any liability regarding the investors' investment decisions, regarding their possible adverse legal- or financial consequences, which are based on conclusions drawn from the data content of this presentation.

